

QUINQUENNIAL INSPECTION REPORT OF FISHBURN, ST. CATHERINE

DIOCESE OF DURHAM

ARCHDEACONRY OF DURHAM

DEANERY OF STOCKTON

PARISH OF UPPER SKERNE

INSPECTION OF CHURCHES MEASURE 1955
CARE OF CHURCHES & ECCLESIASTICAL JURISDICTION MEASURE 1991

QUINQUENNIAL INSPECTION AND REPORT

DATE December 2022

David Beaumont BA (Hons) Grad Dip, RIBA, AABC



CONTENTS

1.0	INTRODUCTION	4	
2.0	LOCATION AND SITE	4	
3.0	CHURCH AND LISTING DESCRIPTION	5	
4.0	.0 PREVIOUS INSPECTIONS		
5.0	O SCOPE OF REPORT		
6.0	.0 REPORT SUMMARY		
7.0	CONDITION AND RECOMMENDATIONS	11	
7.1	SERVICES	11	
7.2	GENERAL	13	
7.3	WORK SINCE LAST INSPECTION	15	
7.4	OUTSIDE	15	
7.4.1	1 TOWER	15	
7.4.2	2 ROOFS	15	
7.4.3	3 RAINWATER GOODS	16	
7.4.4	4 WALLS, BUTTRESSES AND CHIMNEYS	17	
7.4.5	5 FLECHE, BELLS, FRAME AND CLOCK	20	
7.4.6	6 WINDOWS AND DOOR OPENINGS	20	
7.4.7	7 EXTERNAL IRON AND WOOD	21	
7.5	INSIDE	21	
7.5.1	1 ROOF TIMBERS	21	
7.5.2	2 CEILINGS	21	
7.5.3	3 CHANCEL ARCH, ARCADES AND MASONRY	24	
7.5.4	4 WALLS, PLASTER AND DECORATION	24	
7.5.5	5 FLOORS	25	
7.5.6	6 PARTITIONS, PANELLING, SCREENS AND DOORS	26	
7.5.7	7 GLAZING	27	
7.5.8	8 VENTILATION	27	

7.5.9	RAILS, REREDOS, MONUMENTS, BRASSES, FURNISHINGS AND ORGAN	27
7.6. EX	FERNALS	28
761	CHURCHYARD, BOUNDARIES, SIGNS, PATHS AND TREES	20
	IORITIES	
APPENDIC	ES	34
CHURCH	PLAN	35
EXPLAN/	ATORY NOTES	36
A GUIDE	TO ROUTINE MAINTENANCE AND INSPECTION OF CHURCH PROPERTY	38

REPORT ON THE 2022 QUINQUENNIAL INSPECTION

1.0 INTRODUCTION



Beaumont Brown Architects LLP, The Old Brewery, Castle Eden, County Durham TS27 4SU

T. 01642 700803 E. enq@beaumontbrownarchitects.co.uk www.beaumontbrownarchitects.co.uk #@dsbbba
Company Registration No. OC366225 | VAT No. 116 3832 28







This document is in two parts:

The Report is the appraisal of condition and estimated cost priority list;

The Appendix contains the background information of the church plan, guidance notes and routine maintenance guidance.

Date of inspection and weather conditions: 15TH March 2022. Bright and fair.

Date of report: December 2022

Report prepared by: Dwid 5 Bewmont RIBA AABC

2.0 LOCATION AND SITE

Address: Front Street, Fishburn, Stockton-on-Tees.

Location: The building is sited alongside the main road to the west of the village on a higher

ground close to the adjoining cemetery.

National Grid Reference: Unknown



3.0 CHURCH AND LISTING DESCRIPTION

Description:







The church is an elementary prefabricated timber building dated from 1922 and originally intended as a temporary building. It has a four-bay nave with a smaller single bay chancel, a small vestry at the north side and a west porch. Cement tiles to the roof, and walls are clad in cement sheeting with timber cover strips. Inside the walls and ceiling are lined with soft wood tongue and groove boarding. Suspended timber floor.



To its north west is a prefabricated timber church hall of a later date with a kitchen added to the west end made from a simple garden shed structure.

They both have mineral felt pitched roofs and are clad with cedar boarding for the hall, and soft wood boarding for the kitchen. The hall walls are lined with hardboard and the kitchen has timber boarding. They both have suspended timber floors.

To the north of the church is a small outbuilding, forming a disabled W.C. and store. It has a mono-pitched roof of profiled steel sheet and the walls are a combination of brickwork and stonework. Floors are concrete.

The church was dedicated on St. Luke's day 18th October 1922 and rededicated on St. Luke's day 18th October 1997.

Listing Description:

None.

4.0 PREVIOUS INSPECTIONS

This is the author's second inspection.

5.0 SCOPE OF REPORT

This report is made from a visual inspection from ground level. Drainage was inspected from ground level only. No testing of the drainage installation has been undertaken. The report is restricted to the general condition of the building and its defects.

6.0 REPORT SUMMARY

Structure:

The original framed photograph in the nave shows the building when first completed as having a central roof ventilator and belfry at the west end of the nave roof. Both of these have now been removed and so one assumes that there has been appropriate roof structure remedial work to account for their removal.

The trusses all appear in sound condition. They are supported by the stud walls and there is no evidence of a post supporting a truss visually, though it is probable there is a post within the thickness of the wall. The stud walls themselves sit on a brick plinth.

The age and evidence of late repairs suggest that there may well be rot within hidden places and it would be wise for the long term to investigate more fully the timbers within the stud wall for insect and rot. There have been minor outbreaks of wood boring insects in the past and they have been dealt with as and when they have occurred. Maintenance of good ventilation to the under floor and remedy of defects in rainwater goods and roof coverings would limit future chance of attack.

Roofs:

The cement tiles are a replacement to the diamond laid tiles of the past, as can be seen in the historic photograph and the roof covering itself appears to be intact. The joinery at the bargeboards and eaves has been repaired but still some to do on the hall. Some of the ridge tile bedding is coming away and the ridge tile to the church west end has sunk where the former belfry was.

Rainwater Goods:

The gutters are full of twigs and weeds and need clearing out.

Walls:

The decoration to the timber battens has been redecorated and cover strips fixed back.

Some of the decoration requires recoating.

The bellcote frame is rusting and has lost its little roof. The bell is stiff to operate.

Inside:

The church is in fair decorative order. The decorative finish to the ceiling boarding is bubbling not only at the radiant heater positions but throughout the roof and it's not clear what might cause this other than fatigue of the finish- redecoration is suggested but would be a major undertaking as only full removal of the finish would achieve a successful redecoration.

The timber boarded walls are fair and whilst some are slightly loose, they are being pinned back as they open up. The skirting board in places has lost its decoration. The suspended timber floor boarding has lost its decoration.

The sanctuary is very similar to the nave though the raised floor is carpeted. The vestry is looking down at heel.

Window and Doors:

The windows have been redecorated. They are not original. They are single sheets of Georgian wired glass obscure glass, no doubt with good intentions for security but they create a very imposing and inward-looking feeling. There is little opportunity for ventilation other than the natural leakage through the fabric. The addition of the memorial window at the south east nave in pvc has further eroded the character of the building. Replacing the obscure with clear glass in timber frames and introduce opening ventilators would be good if funds allow.

Services:

Heating is elementary but deemed to be satisfactory to the users of the church and the lighting lamps have been changed to LED.

Conclusion:

As a temporary building probably designed for 50 years at the most. For a 100-year-old it is doing really well. It needs maintenance repairs to keep it going and there are improvements to its appearance that can be done if funds allow. The building is not yet at a critical point where it faces demolition- that might be 50 years away if it is well maintained.

HALL:



Structure:

The hall is a cedar clad stud wall structure, not as substantial as the church building but structurally sufficient for the size of the building that it is, and there appears to be no defects to it. Date unknown but hazarded as 1950/60's.

The kitchen part however is out of plumb and leaning to the north, and this is a consequence of its rickety construction, because it's no more than a garden shed poorly tacked on to the hall.

Roofs:

Both hall and kitchen have low pitch mineral felt covered roofs that have been recently renewed, but not at the difficult to access junction between them.

There is significant branch and leaf build up on them.

Rainwater Goods:

They are plastic in most cases though the kitchen has a cast iron downpipe at one end. They are full of leaves and weeds. The pipes discharge to the ground as they do also at the hall.

Walls:

Cedar clad for the hall and timber boarded for the kitchen. The hall requires decoration, and the kitchen cladding is coming apart.

Windows and Doors:

There are a variety of windows and doors which are of their age. One window on the north side of the hall has been reputtied, suggesting a previous break-in. They are all single glazed as is the hall. The doors require easing and redecoration.

Inside:

The decorations to the hall are fair and those to the kitchen are adequate. It is heated by temporary fittings in an ad hoc way.

Conclusion:

The hall building is fair and needs slight updating however, the kitchen is not fit for purpose.

W.C. BLOCK:

The monopitch metal roof has no gutter to it, however it has a good enough overhang to fall ok. Albeit it does to the adjoining slot between the wall and sea container that is by it and this is difficult to sweep out.

The walls are in fair condition though the north west corner stonework is breaking down and should be repaired. The W.C. and basin are good enough but the room itself does not meet disabled standards. Adjoining storage cupboard.

The outside loo is better than no loo but the facilities are basic.

Externals:

The grounds are very well maintained, comprising grass with concrete paths and some paving slabs (one loose) to the war memorial and path to the hall. The path around the north side and to the disabled entrance gate has cracks and holes that need filling. There are stone walls to all three elevations apart from the west, where there is a shrub boundary with no fencing. The maintenance of this looks to be the responsibility of the adjoining owner. It will be worthwhile establishing which walls are in the PCC's ownership and so which they are responsible to maintain.

The north wall has some areas of walling that are breaking down, particularly the north west corner. The east wall has open joints that need filling and a holly tree is cracking the wall. Either the tree should be removed or the wall rebuilt to accommodate it.. The south wall is in fair condition with washed out low level joints, though the gate post is leaning a little albeit that it works ok. The concrete surround to the base of electric pole looks tardy and could do with being tidied up.

There are three trees in the north west corner, one of which is clearly the responsibility of the church - this is a very large Sycamore tree- its branches lean over the church hall. To the east of it and in the adjoining land there is a very large Ash tree which has branches over the hall and kitchen. Ash trees are prone to splitting and a falling limb on the structure would cause significant if not fatal damage to the structures. Finally there is a third tree on the west boundary that is sapling that has run wild, and it would be good practice to remove this. There has been some remedial work done to the trees, which are covered by a TPO but I would have hit them harder to reduce the threat to the hall building. The proximity of their roots also has the potential to cause differential ground movement to the structure and any new structures that might be there in the future.

Future Plans:

The PCC are considering what options there might be for the development of the church and current thoughts are to keep the kitchen as a store and put in a new servery in the hall. And to also put a small servery in the church at the west end

7.0 CONDITION AND RECOMMENDATIONS

The following items are the observations made during the inspection. Below the item is a recommendation for work with a letter identifying its priority.

In section 8 the same priority items are reordered into their priority categories.

A- Work requiring urgent attention, B- Within 1 year, C- Within 2 years, D- Within 5 Years, E- A possible improvement or item to note, M- Routine Maintenance or monitor/watching brief

7.1 SERVICES

E Log Book: The church has an extensive record of the work that has been done to it and these are in the keeping of a former church member. There isn't a current log book

Recommendation: The creation of a log book is recommended.

E Water: Service come in from the east to the kitchen where there is a stop tap it probably comes up the cemetery entrance drive at the east, then routes to the W.C. It is unmetered and it may be a lead supply.

Recommendation: Establish nature of the system.

Foul drainage: in pathway to the west access road to the cemetery. Thought to be a main drain serving adjoining dwellings in this road to the highway.

Recommendation: obtain drainage records

E Surface water drainage: There is none as the downpipes all discharge straight to ground. There doesn't seem to be any detriment but ensuring that the water gets into soakaways would be better for the long-term health of the building. But it's managed up to now.

Recommendation: Consider improving water dispersal.

Lightning conductor: None.

Recommendation: None.

B Electricity: Overhead service from the east to consumer unit in the vestry and updated distribution board. Goes onwards to the hall into the kitchen where there is a submain. Last test c 2017.

Recommendation: Arrange for a test this year and carry out the recommendations of the test report. Include the electric heaters in the test.

 Lighting: The hall lighting circuit was renewed in circa 2011 and the church was also rewired with new light fittings. Last test c. 2017.

Recommendation: none

Sound system: There is a lectern mic but it does not work. There are two speakers of which only one works.

Recommendation: Repair system.

B PAT: Last test 2021.

Recommendation: Arrange for annual test.

B Heating: The church has overhead radiant electric heaters which are deemed to be practicable. The hall has loose fan heaters which need replacing s the plugs are overheating. Has electric storage heaters.

The kitchen uses fan heaters.

Recommendation: check when carrying out the 5 yearly electrical inspection

Gas meter: None.

Recommendation: None.

C Bells: Single bell within a new steel frame containing an old bell installed circa 2007. The steel frame is rusty and the clapper appears not to strike well.

Recommendation: Redecorate steel frame, provide roof to the tower and repair bell operation.

Clock: None.

Organ: A modern keyboard provided in 2016.

Recommendation: none

B Rainwater goods: - These are inspected as and when and an annual inspection really should be put into place. They were heavily clogged up at the inspection.

Recommendation: Annual inspection should be put into place.

7.2 GENERAL

E Churchyard: There are no burials and the responsibility of maintenance for the churchyard lies with the PCC.

Recommendation: The PCC should establish what walls are theirs to maintain.

Trees: There are three trees in the north west corner that are of a concern, they are covered by a TPO. They have been trimmed but they will return to threaten the hall and kitchen.

Recommendation: keep trees cut back

B War Memorial:



At the western end of the site. Loose paving in corner.

Recommendation: repair paving

B Access for the Disabled: The PCC haven't carried out an access audit. But recognise the site has limits. A handrail at the entrance steps is wanted.

Recommendation: provide handrail at the entrance steps

Wheelchair access: Wheelchair users are unable to enter the church grounds from the front gate and have to come up the cemetery drive and come in from the north east corner of the site. They are brought along the north side of the church between the hall and the church to enter via the west porch, both the hall and the porch have steps.

There is a temporary metal ramp for the church, from within there is level access to the altar rail. There is no provision for the hall.

Recommendation: Consider disabled access for the hall.

 Fire matters: The PCC carried out a Fire Risk Assessment in accordance with latest Regulatory Reform (Fire) Order 2006 in circa 2014.

Fire extinguishers noted:

Hall – 9lt Water.

Lobby - 3lt Water.

Kitchen - 2kg Co2.

Vestry - 2kg Co2.

All tested in annually by Chubb.

Recommendation: None.

H & S policy: Updated in circa 2020. Fire Risk analysis carried out in circa 2014.

Recommendation: Update the H&S and Fire Risk analysis.

Insurance: The church is insured by Ecclesiastical.

Recommendation: None.

B Asbestos: An assessment by a competent person was undertaken in circa 2014 and none was found. The PCC do not have an Asbestos Register.

Recommendation: Create an Asbestos register that identifies the inspection and findings.

Bats: None reported.

Recommendation: None.

7.3 WORK SINCE LAST INSPECTION

Church walls painted

Repair/replacement of roof boarding

New external notice board

Hall and Kitchen roofs relaid in mineral felt.

Hall interior redecorated

7.4 OUTSIDE

7.4.1 <u>TOWER</u>

None

7.4.2 ROOFS

CHURCH:

Church:



Red socketed clay dropping at the east end with the bedding generally sound, fibre board Eternit type slates in fair condition with some moss to it, significant amount on the north side.

- Vestry:

Same construction as the church, some bedding missing from the ridge tile socket joint, a lot of leaf build-up in the valley so unable to really see what is there. Very mossy.



- Chancel:

Same construction as the church roof, some of the bedding to the ridge is loose and the sockets are slightly open as last QI. Little change. The slating appears ok.

All the roofs have timber bargeboards and timber verges, these are in poor decorative condition. The barge board feet of the south west corner has been repaired.



- West Lobby:

Same details as church but has more bedding missing at the ridge. Slating looks ok. The timber board abutting the church has been repaired as has the verge board. The bargeboard has been replaced.



B Church Recommendation: Reset nave ridge, point up ridges where bedding missing, clear off moss,

HALL:

Hall:

New mineral felt pitched roof which is covered in moss though appears there is no leaking to it, only the south side is easily inspected, there is a lot of tree debris on its surface. Fascia board decoration poor.



- Kitchen:

New mineral felt roof covering but the link not renewed.



D Hall Recommendation: remove moss and twigs, redecorate fascia

7.4.3 RAINWATER GOODS

CHURCH:

B The church building has plastic rainwater gutters and downpipes. The downpipes have been decorated over and this is coming away, they discharge to the ground, there doesn't appear to be any evidence of gullies. Though there is one on the west face of the vestry but no downpipe associated with it.

All these downpipes do go down to the ground there appears to be no underground drainage system.

Recommendation: check records for an underground system, replace warped gutter on nave, repair gutter joints, repair downpipe joints, redecorate down pipes.





HALL:

B Hall:

Half round plastic gutter choked with twigs. Decoration coming away from the gutters.

Downpipes discharge direct to the ground.

Recommendation: Clear gutters and redecorate.



- Kitchen: ok

Recommendation: none

7.4.4 WALLS, BUTTRESSES AND CHIMNEYS

CHURCH:

D Church:

Timber stud walls with fibre board covered with timber cover beads on recently repointed brick plinth. They have been repaired at various times in their lives. They are currently sound.

There's a large, rendered tower structure at the west end which has now been decorated. On top is a steel structure providing a roof for the bell and the roof is now lost.

Recommendation: replace bell roof, ease bell.



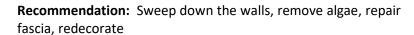


HALL AND W.C:

D Hall:



The walls to the hall are cedar boarding and these are in good condition, though have lost their decoration on the north and west side because of algae build-up. The north side fascia/bargeboard members etc. need repair and decoration.









M KITCHEN:

Shiplap boarding and continuing to breaking apart, the bottom boards are also rotting as they get close to the ground, it sits on a brick plinth though there is not much evidence of it as the soil has built-up around it. The link to the church is a small flat roof mineral felt, roof not possible to inspect. The building is at the

end of its life and while it can continue to be patched up now is the time- if funds allow to plan to improve these facilities.

Recommendation: Plan to improve these facilities.







D W.C. Block:





This is a separate brick built structure providing a W.C. and a storage area. It has a mono-pitched corrugated roof falling towards the neighbour land. There is no gutter to it.

The building itself sits partially into the neighbour land.

Brickwork is made of a couple of types with modern brickwork. Timber at the ridge of the roof is undecorated. The pointing is coming out a bit on some areas of brickwork. Part of it is covered in ivy and is unable to be inspected.

Inside the walls are plastered and painted and in fair condition, the floors are concrete.

A rather basic W.C. but serviceable with pan and wash basin. Wash basin is slightly loose on the wall. The electric don't appear to be working for the heater, perhaps the fused spur has gone.

The adjoining store space is full.

The doors to both rooms are flush doors and in terrible decorative condition, and easily kicked in because there bottom panels have been patched over.

Recommendation: Remove ivy, decorate exposed timber, repoint open joints, fix water heater, replace doors.

7.4.5 FLECHE, BELLS, FRAME AND CLOCK

See comments within the report on bell

7.4.6 WINDOWS AND DOOR OPENINGS

CHURCH:

Windows: The building has been remodelled with Georgian wired glass to all of the elevations which creates a very imposing impression inside and out. There is a domestic style brown UPVC window towards the south west end of the nave which is out of keeping with its neighbours. A possible window to the porch has been boarded in rather roughly.

Whilst the windows themselves are serviceable (though they are non-opening) they do no credit to the building and if funds allowed their replacement in clear glass would improve the aesthetics of the church and improve mission.



Doors:

Porch:

Pair of double doors slightly catching at the lock, decoration failing.

Vestry:

Flush door locked at time of inspection, door handle loose and decoration coming away.

Recommendation: ease, repair and decorate doors, consider window replacement



HALL AND W.C'S:

D Halls and W.C's

Modern 20th century side hung casement windows with opening casements, one has been re-puttied recently on the north side suggesting a former break-in, and the decoration is coming away from them. They are clear glazed to the north but obscured to the south, one is cracked towards the west end and the decoration is coming away very badly on the south side.

Recommendation: Decorate windows, repair cracked glass.

E Kitchen:

It has a single window in clear and obscure glass the putty is missing and the decoration is poor, the cill is rotten.

Boarded door eroded at the lock case. Door handle is loose and decoration break down.

Recommendation: Plan to improve these facilities.

7.4.7 <u>EXTERNAL IRON AND WOOD</u>

See comments within the report.

7.5 <u>INSIDE</u>

7.5.1 ROOF TIMBERS

The trusses appear sound

Recommendation: none

7.5.2 <u>CEILINGS</u>

E Church





Boarded ceiling with decoration breaking down

Lobby: Boarded ceiling.

Nave:

T&G boarded roof with three timber trusses with steel tie rods, no water marking, and good condition. Bubbling to the varnish is caused by the heaters and former lamps,

Recommendation: Consider renewing ceiling decoration.

E Chancel:





Open boarded ceiling, some paint blistering at a spotlight.

Recommendation: Consider renewing ceiling decoration.

E Vestry:

Boarded ceiling like the chancel.

Recommendation: as above

Hall:



Open trussed roof with board panels with cover strips, slight rippling to one of the boards over the doorway.

Recommendation: none

Kitchen:





Open boarded light weight truss construction with wide boards with open joints to them.

Recommendation: none

7.5.3 CHANCEL ARCH, ARCADES AND MASONRY

Chancel Arch: none

- **Arcades:** none

Masonry: none

7.5.4 WALLS, PLASTER AND DECORATION

Church Lobby:

Walls all in fair condition.

Recommendation: none

D Nave:

Walls are t&g boarded and in fair condition though on the south side, some of the boards (under a window) are loose.

Recommendation: fix back loose boards

D Chancel:

Boarded fair condition, paint coming away from the skirting board.

Recommendation: Redecorate skirting board.

D Vestry:

Same as chancel boarding, poor decoration. Some of the wall boarding is coming away particularly by the windows.

Recommendation: Consider renewing decoration and fix wall boards.

- Hall:

Probably hardboard panelled walls,

Recommendation: none

- Kitchen:

Are horizontal boarded timber painted with lots of open joints.

Recommendation: none

7.5.5 <u>FLOORS</u>

D Church Lobby:

Door carpet slightly worn, and the mat well is recessed slightly causing a slight trip hazard.

Recommendation: Level up the mat well, decorate doors.

- Nave:



Timber boarded floor, decoration has worn off now, in reasonable condition.

Recommendation: none

B Chancel:

Is a raised platform in timber with carpet in good condition and loose altar rail.

Recommendation: fix back rail




Vestry:

Suspended timber floor with carpet which is fair.

Recommendation: none



Hall:





Suspended timber floor covered in Flotex type carpet with no obvious defects.

Recommendation: none

E Kitchen:

Undulating timber with vinyl covering offset at a lower level to the hall so there is a timber ramp leading down to it. Are the floor joists failing?

Recommendation: check floor joists

7.5.6 PARTITIONS, PANELLING, SCREENS AND DOORS

Partitions: none

Panelling: none

Screens: none

D Doors:

Church Lobby: ok

Recommendation: none

Vestry:

Door to nave - ok.

Door to the outside and the west elevation - bolt is slightly loose and there is a build-up of woodlice and dust at the foot of the door, the Yale lock needs adjusting slightly into the catch. The Georgian wired glass panel above it has a crack in it.

Recommendation: Repair west door and glass.

Hall:

Entrance door catching at threshold.

Door to kitchen is catching in the frame.

Recommendation: Ease doors.

7.5.7 GLAZING

E Church:

Large memorial window in memory of Christine Mary Birdsall rather dominates the eastern end. Obscure Georgian wired in Church.

Recommendation: consider replacing obscure with clear and add ventilation

Hall:

The windows have been commented on externally, but the decoration is poor and there is no security on the windows.

Recommendation:

7.5.8 VENTILATION

E There is no ventilation system or opening windows.

Recommendation: consider opening windows

7.5.9 RAILS, REREDOS, MONUMENTS, BRASSES, FURNISHINGS AND ORGAN

Monuments:

First World War memorial with gold lettering on black board. There is also a Second World War memorial.

Recommendation:

Furnishings:

Church:

Open back lightweight pews (not fixed to the floor within the hall so movable), small children's corner and Lady Chapel formed at the west end with a small portable font.

Recommendation: none

Vestry:

Room contains a small cupboard which is ok, the large metal cupboard is rusting on the surface.

Recommendation: none

Hall: ok

Kitchen:

The room contains rudimentary sink and a cold-water supply which has frozen in the past, out of date kitchen fittings alongside it, kitchen store cupboard for cups which is leaning into the room.

Room also has various lumbar stored at high level above the doorway. Contains the water supply and the submains supply.

The space is not fit for purpose.

Recommendation: Consider reordering.

- Organ: none

7.6. EXTERNALS

7.6.1 CHURCHYARD, BOUNDARIES, SIGNS, PATHS AND TREES

E South Boundary:







Random rubble sandstone wall topped with hedge, open joints to the walling at low level. Entrance gate where there are two steps in concrete slightly broken up but they will do. Decoration coming away from the fence posts.

Internally the graveyard is higher than the outside road by about half the height of the wall. Large cast iron power pole has a rather poor cement base to it but is serviceable.

Recommendation: Repoint open joints, consolidate the gate post fixing.

E West Boundary:



This looks onto private land, the churchyard is higher than the adjoining drive, and there is no fencing to it just shrubs. In the north west corner is a very large Sycamore tree which rather dominates the hall building, there's also and Ash tree but that is on the adjoining land both of those are dropping small twigs. Ash is known to be a brittle tree and it may be that a limb might come down onto the hall and kitchen.

There's also a Sycamore tree beyond the larger one which is in poor condition probably just a windblown sapling but now leaning towards the neighbour land and I suspect that this could be a problem in the future. These have been trimmed but will continue to threaten the building and structures.

Recommendation: keep tree growth under control.

E North Boundary:



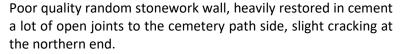


Mostly enclosed by a neighbour land which is overgrown, so not possible to inspect the neighbour side of the wall well, though it is obvious that there are open joints. Can see the W.C. roof doesn't have any drainage to it just drips on the back and there's an area of stonework which looks very poor adjoining the railings. There's a large sea container looking like a very permanent installation, close to the north wall and this is covered in ivy it's unable to be inspected.

Recommendation: Point up accessible open joints to rear of wall.

E East Boundary:





















Holly tree is causing cracking to the wall and will only get worse and so it needs removal or the wall rebuilding to suit the tree growth.

Original cast iron gate providing access to the rear of the building and disabled access, decoration is coming away and the gate lock needs easing slightly and the handle adjusting to it better.

Recommendation: Repoint open joints, redecorate and ease gate.

D General:



Within the boundary walls the area is mostly laid to grass with the principal path in concrete, in good condition. There is a secondary path to the hall in concrete paving slabs, slightly undulating and leading to a stone step up into the hall.

At the rear of the church the concrete paving is slightly slippery and there are some cracks and open parts to it by the disabled entrance gate.

There's a rough area of land on the north side at the back of the hall used for dumping garden waste. There are two loose bins outside the vestry.

Overall the setting of the building is attractive.

Recommendation: Remove algae and point up cracks in paving.

8.0 PRIORITIES

The following order of priority sets out the relative urgency of foreseeable repairs over the next 5 years. It is not a definitive programme of work and subject to funding, items further down the list could be brought forward if desired. They are priced individually but savings can be made by grouping the works and taking advantage of scaffold for other works. Scaffold costs are not included in the following costs.

- A- Work requiring urgent attention,
- B- Within 1 year
- C- Within 2 years
- D- Within 5 Years
- E- A possible improvement or item to note
- M- Routine Maintenance or monitor/watching brief

Priority Location and Scope

A - URGENT

B- WITHIN 1 YEAR

В	Electricity: Arrange for a test this year and carry out the recommendations of the test report. Include the electric heaters in the test.	275
В	PAT: Arrange for annual test.	100
В	Heating: check when carrying out the 5 yearly electrical inspection	
В	Rainwater goods: Annual inspection should be put into place.	-
В	War Memorial: repair paving	
В	Access for the Disabled: provide handrail at the entrance steps	250
В	Asbestos: Create an Asbestos register that identifies the inspection and findings.	-
В	Church Roof: Reset nave ridge, point up ridges where bedding missing, clear off moss,	350
В	Rainwater Goods: check records for an underground system, replace warped gutter on nave, repair gutter joints, repair downpipe joints, redecorate down pipes.	750
В	Hall: Clear gutters and redecorate.	-
В	Chancel: fix back rail	50
	C- WITHIN 2 YEARS	
С	Bells: Redecorate steel frame, provide roof to the tower and repair bell operation.	200
	D- WITHIN 5 YEARS	
D	Hall Roof: remove moss and twigs, redecorate fascia	-
D	Church: replace bell roof, ease bell.	250
D	Hall: Sweep down the walls, remove algae, repair fascia, redecorate	500
D	W.C. Block: Remove ivy, decorate exposed timber, repoint open joints, fix water heater, replace doors.	250
D	Halls and W.C's: Decorate windows, repair cracked glass.	250
D	Nave: fix back loose boards	75
D	Chancel: Redecorate skirting board.	250
D	Vestry: Consider renewing decoration and fix wall boards.	250
D	Church Lobby: Level up the mat well, decorate doors.	100
D	Doors: Ease doors.	75
D	Churchyard paving: Remove algae and point up cracks in paving.	250

E- IMPROVEMENT/NOTE

E	Log Book: The creation of a log book is recommended.		
E	Water: Establish nature of the system.		
E	Foul drainage: obtain drainage records		
E	Surface water drainage: Consider improving water dispersal.		
E	Churchyard: The PCC should establish what walls are theirs to maintain.		
E	Trees: keep trees cut back		
E	Wheelchair access: Consider disabled access for the hall.		
E	Doors and Windows: ease, repair and decorate doors, consider window replacement	-	
E	Kitchen: Plan to improve these facilities.	-	
E	Church: Consider renewing ceiling decoration.	-	
E	Vestry: as above	-	
E	Kitchen: check floor joists	-	
E	Church: consider replacing obscure with clear and add ventilation	-	
E	There is no ventilation system or opening windows.	-	
E	South Boundary: Repoint open joints, consolidate the gate post fixing.	-	
E	West Boundary: keep tree growth under control.	-	
E	North Boundary: Point up accessible open joints to rear of wall.	-	
E	East Boundary: Repoint open joints, redecorate and ease gate.	-	
	M- MAINTENANCE/MONITOR		
М	KITCHEN: Plan to improve these facilities.	-	

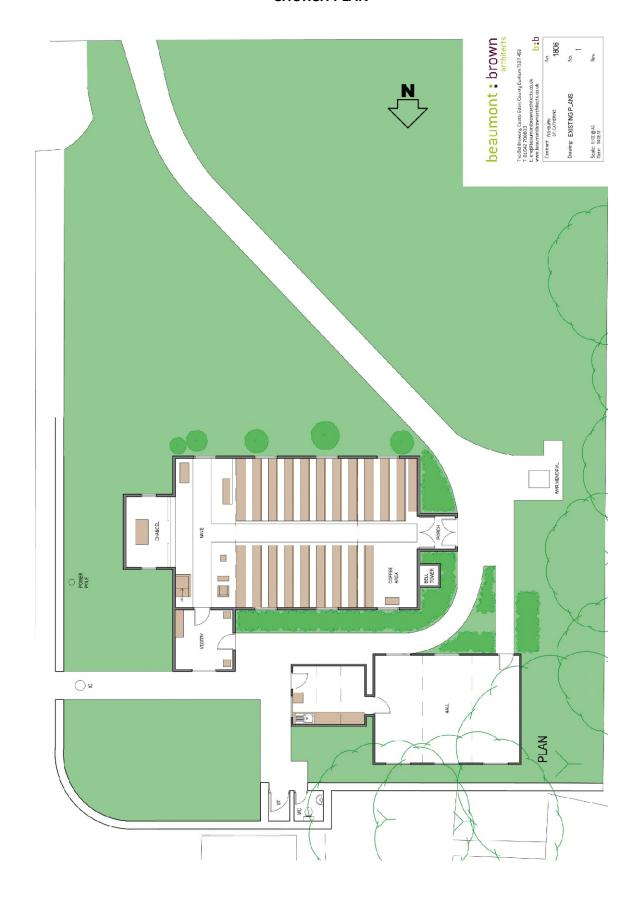
APPENDICES

Church Plans

Explanatory Notes

Guide to Routine Maintenance & Inspection of Church Property

CHURCH PLAN



EXPLANATORY NOTES

- A Any electrical installation should be tested at least every quinquennium by a registered NICEIC electrician, and a resistance and earth continuity test should be obtained on all circuits. The engineer's test report should be kept with the church log book. This present report is based upon a visual inspection of the main switchboard and of certain sections of the wiring selected at random, without the use of instruments.
- B Any lightning conductor should be tested every quinquennium in accordance with the current British Standard by a competent engineer, and the record of the test results and conditions should be kept with the church log book.
- C A proper examination and test should be made of the heating apparatus by a qualified engineer, each summer before the heating season begins.
- D A minimum of 2 water type fire extinguishers (sited adjacent to each exit) should be provided plus additional special extinguishers for the organ and boiler house, as detailed below.

Large churches will require more extinguishers. As a general rule of thumb, one water extinguisher should be provided for every 250 square metres of floor area.

Summary:

Location		Type of Extinguisher
General area		Water
Organ		CO ²
Boiler House		
	Solid fuel boiler	Water
	Gas fired boiler	Dry powder
	Oil fired boiler	Foam (or dry powder if electricity supply to boiler room cannot easily be isolated)

All extinguishers should be inspected annually by a competent engineer to ensure they are in good working order.

Further advice can be obtained from the fire prevention officer of the local fire brigade and from your insurers.

E This is a summary report only, as it is required by the Inspection of Churches Measure; it is not a specification for the execution of the work and must not be used as such.

The professional advisor is willing to advise the PCC on implementing the recommendations and will if so requested prepare a specification, seek tenders and oversee the repairs.

F Although the measure requires the church to be inspected every 5 years, it should be realized that serious trouble may develop in between these surveys if minor defects are left unattended.

Churchwardens are required by the Care of Churches and Ecclesiastical Jurisdiction Measure 1991 to make an annual inspection of the fabric and furnishings of the church, and to prepare a report for consideration by the meeting of the PCC before the Annual Parochial Church Meeting. This then must be presented with any amendments made by the PCC, to the Annual Parochial Church Meeting. The PCC are strongly advised to enter into contract with a local builder for the cleaning out of gutters and downpipes twice a year.

Further guidance on the inspection and the statutory responsibilities are contained in *How to Look After Your Church. The Churchwarden's Year* gives general guidance on routine inspections and housekeeping, and general guidance on cleaning is given in *Handle with Prayer*, both published for the CCC by Church House Publishing.

- G The PCC are reminded that insurance cover should be index-linked, so that adequate cover is maintained against inflation of building costs. Contact should be made with the insurance company to ensure that insurance cover is adequate.
- H The repairs recommended in the report will (with the exception of some minor maintenance items) are subject to the faculty jurisdiction.
- Woodwork or other parts of the building that are covered, unexposed or inaccessible have not been inspected. The adviser cannot therefore report that any such part of the building is free from defect.

This appendix is based on A Guide for the Quinquennial Inspection of Churches, Diocese of Birmingham 1993.

A GUIDE TO ROUTINE MAINTENANCE AND INSPECTION OF CHURCH PROPERTY

It is good practice for the PCC to appoint a fabric officer to take care of the routine maintenance of the church. This officer must report to the PCC and remain subject to its control and direction. The Care of Churches and Ecclesiastical Jurisdiction Measure 1991 requires the churchwardens to inspect the fabric of the church at least once a year, to produce a report on the fabric of the church and the articles belonging to it to the PCC, and to make that repot to the annual parochial church meeting on behalf of the PCC. The following list gives an indication of the time of year when certain jobs should be done. It is not exhaustive.

Spring, early summer

Whenever necessary inspect gutters and roofs from ground level and inside especially when it is raining.

Clear snow from vulnerable areas.

Clear concealed valley gutters.

Make full inspection of the church for annual meeting.

Check church inventory and update log book.

Check bird-proofing to meshed openings.

Sweep out any high level spaces. Check for bats and report any finds to English Nature.

Cut any ivy starting to grow up walls and poison.

Spray around the base of the walls to discourage weed growth.

Check heating apparatus and clean flues.

Summer

Arrange for routine service of heating equipment.

Check interior between second week of April and second week of June for active beetle infestation and report findings to the professional adviser.

Check all ventilators in the floor and elsewhere and clean out as necessary.

Spring clean the church.

Cut any church grass.

Cut ivy growth and spray (again).

Recheck heating installation before autumn and test run.

Arrange for any external painting required.

Autumn

Check gutters, downpipes, gullies, roofs etc. after leaf fall.

Rod out any drain runs to ensure water clears easily, especially under pavements.

Inspect roofs with binoculars from ground level, counting number of slipped slates, etc. for repair.

Clean rubbish from ventilation holes inside and out.

Check heating installation, lagging to hot water pipes etc. and repair as necessary.

Winter Check roof spaces and under floors for vermin and poison.

Check under valley gutters after cold spells for signs of leaking roofs.

Bleed radiators and undertake routine maintenance to heating systems.

Check temperatures in different areas of the building to ensure even temperature throughout and note any discrepancies.

Annually Arrange for servicing of fire extinguishers.

Inspect abutting buildings to ensure there is no build-up of leaves or other debris against the walls.

Check the condition of outside walls, windows, sash cords, steps and any other areas likely to be a hazard to people entering the building.

Check the extent of any insurance cover and update as necessary.

Every 5 years Arrange for testing of the electrical systems.

Arrange for the testing of any lightning protection.

It is vital, especially with older people, to keep them warm and well ventilated at all times. The fabric officer should ensure that such ventilation is taking place, especially after services.